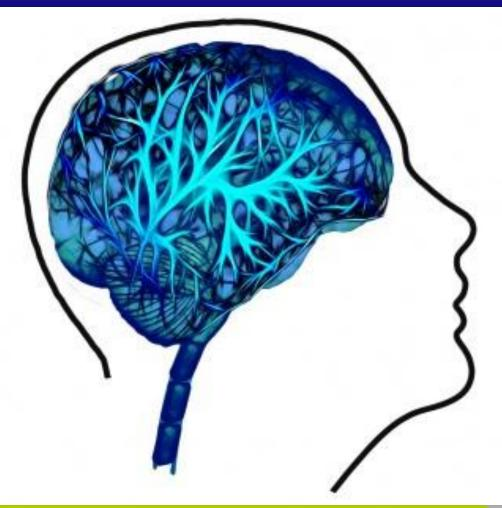
A PDF copy of this presentation with active hyperlinks will be provided at the end of the training session.

Welcome to LiveText Training Back to the Basics

Length of Time	Topic		
5 minutes	Welcome and Program Introduction		
15 minutes	Session 1: LiveText, Accreditation, and Resources: Lesson Objectives 1 & 2		
10 minutes	Session 2: Student View: Lesson Objective 3		
25 minutes	Session 3: Faculty View with Student View Comparison, Rubric Assessment, and Reports: Lesson Objectives 4 & 5		
5 minutes	Reflection: Lesson Objectives 6 & 7		

Office of Accreditation, Assessment, and Analytics

Andy Brewer - ebrewer2@fau.edu
Team Email - FAU.LTsupport@fau.edu





Program Goal: develop fundamental skills necessary to use the assessment tool,

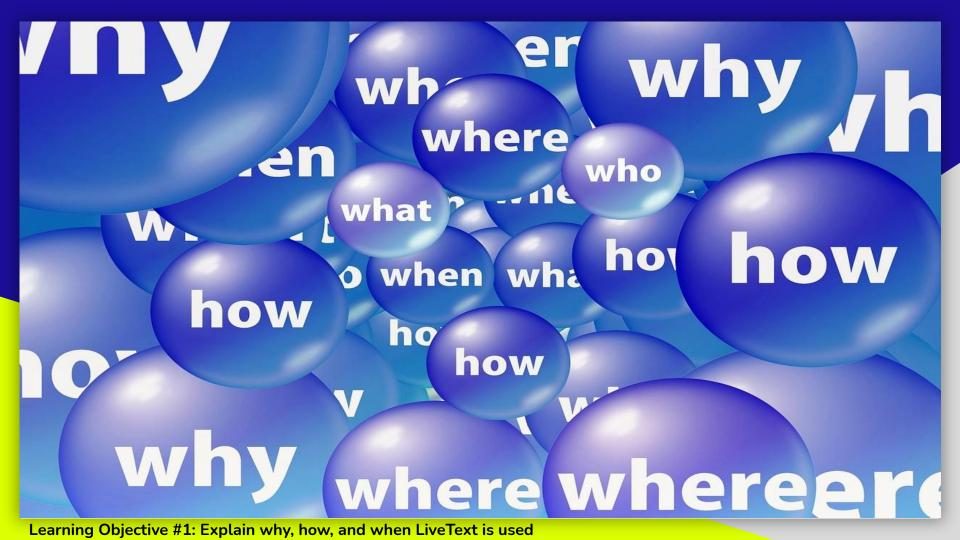


#1: Online training program

#2: LiveText assessment requirements and available resources

#3: Experiential opportunities


#4: Attitudinal survey








Learning Objective #3: Describe the student view



Learning Objective #4: Describe and demonstrate rubric assessment and feedback




Learning Objective #5: Demonstrating the use of LiveText assessment reports





Learning Objective #7: Evaluate and explain future areas of interest and topics that need additional elaboration





Purchase your 7-year LiveText by Watermark Subscription: click HERE

Purchase a 1-Year LiveText by Watermark Subscription: click HERE

Apply for LiveText Financial Assistance: click HERE

Why Watermark (LiveText)?

- Assess your competency progress in your program of study, track your performance, and comply with program approval /accreditation all in one place!
- Use the File Manager to store and manage your external files in one convenient location.
- Transition your familiarity with social networking sites to schoolwork using LiveText's communication capabilities.
- Easily prepare multiple, customized electronic portfolios to share with classmates, instructors, and potential employers.

How to Obtain Watermark (Live lext) Support

If you need assistance, please contact Watermark (LiveText) support or any of the College's LiveText Assistance Team, conveniently available on all partner campuses.

Watermark (LiveText) Technical Support:

- Contact Us
- 1-800-311-5656

support@watermarkinsights.com

- · Technical Support Hours
- Phone assistance (All times Eastern):
 - Monday-Thursday 8am-9pm
 - Friday Cam 7am
 - Sunday 5-10pm
 - Sunday 5-10pm
- Watermark (LiveText) Contact Us
 https://www.watermarkinsights.com/support

College of Education LiveText Assistance Team:

(Please email FAU.LTsupport@fau.edu for any issues.)

Performance



Feedback



E-Portfolio



File Manager



Reporting

Evidence for Accreditation and State Requirements

Accreditation



External Review



Quality Assurance



Standards, Competencies, & Skills



Continuous Improvement



Employment: Accredited Institutional Degree



Nongovernmental Accreditation Authority

Ensures accrediting agencies advance academic quality and uphold academic value, while advocating accreditation value and credibility to the U.S. Congress and U.S. Department of Education.



Regional Accreditor

Evaluates institutions and determines eligibility to participate in Title IV programs



Programmatic Accreditor

Evaluates Educator Preparation Programs (EPPs) that lead to licensure, certification, or endorsement (B/M)



Programmatic Accreditor

Evaluates audiology and speech-language pathology programs across the United States leading to the initial professional or clinical degree (M/D)



Programmatic Accreditor

Evaluates counseling and its specialties across the United States and globally (M/D)



State Accreditor*

Evaluates Teacher Preparation Programs leading to licensure, certification, or endorsement (B/M)

*Not recognized by CHEA

State Requirements



SACSCOC

Board of Governors' Regulation 3.006 Accreditation requirement for all SUS





Academic Program Review (APR)
Board of Governors' Regulation 8.015
Academic Program Review

FAU Academic Calendar

		Fall 2021
Date	Day	Full Term
Mar 29	Mon	Registration Opens
Aug 9	Mon	
Aug 14	Sat	
Aug 15	Sun	
Aug 16	Mon	Non-Degree Registration Opens
Aug 18	Wed	
Aug 21	Sat	Classes Begin
Aug 27	Fri	Last Day to Drop/Add
Aug 30	Mon	60+ Audit Registration
Aug 30	Mon	Last Day to Pay Without Late Fees
Sep 6	Mon	Labor Day (University closed)
Sep 10	Fri	Last Day to Submit Application Degree
Sep 10	Fri	
Sep 20	Mon	Last Day to Withdraw
•	1400	with 25% Tuition Adjustment
Oct 29	Fri	Last Day to Drop with a "W"
Oct 30	Sat	
Nov 1	Mon	

Veteran's Day (University closed)

Thanksgiving Break Begins (University closed)

Thanksgiving Break Ends (University closed)

Classes End

Reading Days Begin

Reading Days End

Final Exams Begin

Final Exams End

Final Grades Due (at 9am)

Nov 11

Nov 19

Nov 25

Nov 28

Dec 4

Dec 6

Dec 8

Dec 9

Dec 10

Dec 13

Dec 15 Dec 20 Thu

Fri

Thu

Sun

Sat

Mon

Wed

Thu

Fri

Mon

Wed

Mon

Current Practice

Previous Term assessment completion usually occurs ~around~
"Last Day to Submit Application Degree" date

Ideal Practice

Term assessment completion occurs in the same term that the "Final Grades Due" date

Did You Know

Departmental Assessment Committee Members and the Office of Accreditation, Assessment, & Analytics need these data to respond to annual assessment reports due to the University and Accrediting bodies every Fall and Spring.

Learning Objective #1: When are Assessments Due in LiveText? https://www.fau.edu/registrar/registration/calendar.php

Sharing Time



LIVETEXT: by Watermark **



Resources

DE Students	^
Prospective Students	
Current Students	
Watermark (LiveText) Assessment Tool	^
Watermark (LiveText) Assessment Tool	
Watermark (LiveText) for Faculty	
Watermark (LiveText) for Students	
Watermark (LiveText) Financial Assistance	
Watermark (LiveText) Support	
Advising (OASS)	V
COE Scholarships	V
Degree Programs	
Undergraduate Research and Inquiry	
Student Research Posters	
Student Organizations	V

WATERMARK (LIVETEXT) ASSESSMENT TOOL



Purchase your 7-year LiveText by Watermark Subscription: click HERE

Purchase a 1-Year LiveText by Watermark Subscription: click HERE

Apply for LiveText Financial Assistance: click HERE

PLEASE NOTE:

All students enrolled in any course with a LiveText assignment must have an active Watermark (LiveText) account within; the first four (4) weeks of the fall or spring semester, within the first three (3) weeks of summer session, or after the first class of a fast track course.

If you have not purchased your LiveText account by this date a hold may be placed on your academic records.

Why Watermark (LiveText)?

- Assess your competency progress in your program of study, track your performance, and comply with program approval /accreditation all in one place!
- . Use the File Manager to store and manage your external files in one convenient location.
- . Transition your familiarity with social networking sites to schoolwork using LiveText's communication capabilities.
- · Easily prepare multiple, customized electronic portfolios to share with classmates, instructors, and potential employers.

How to Obtain Watermark (LiveText) Support

If you need assistance, please contact Watermark (LiveText) support or any of the College's LiveText Assistance Team, conveniently available on all partner campuses.

Watermark (LiveText) Technical Support:

- Contact Us
 1-800-311-5656
- support@watermarkinsights.com
- Technical Support Hours
- Phone assistance (All times Eastern):
- Monday-Thursday 8am-9pm
- Monday-Thursday 8am Friday 8am-7om
- Sunday 5-10pm
- Watermark (LiveText) Contact Us

https://www.watermarkinsights.com/support

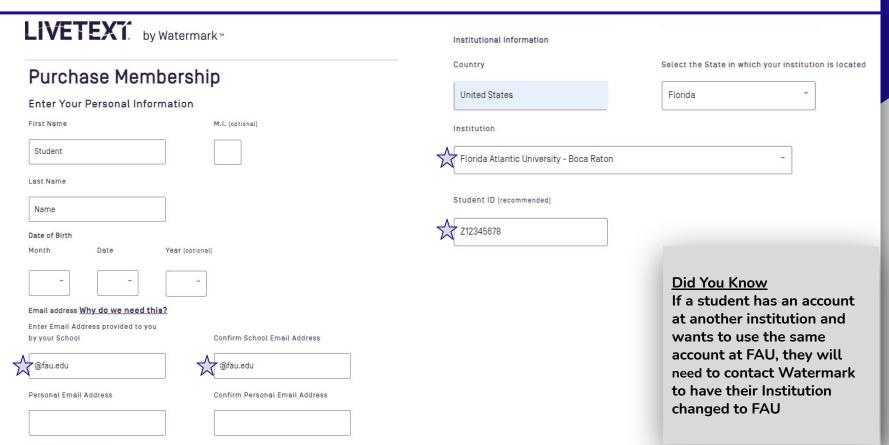
College of Education LiveText Assistance Team:

(Please email FAU.LTsupport@fau.edu for any issues.)

Did You Know
Watermark support
1-800-311-5656
support@watermarkinsights.com

FAU LiveText Team FAU.LTsupport@fau.edu

LiveText Membership: Key Fields at Setup



Learning Objective #2: Purchase Membership: 7 year and 1 year options

LiveText Financial Assistance Application (LTFA)

WATERMARK (LIVETEXT) FINANCIAL ASSISTANCE

Application Availability

Fall 2021: Fall students enrolled in a Fall LiveText course (August 15 - September 15)

Fall 2021 Second Half: Fall students enrolled in a Fall LiveText course (October 15 - November 15)

The LiveText Financial Assistance Application is available for College of Education degree-seeking majors. Awards for majors outside the College of Education (non-degree, undecided, and other) are limited and available at a first come, first serve basis each semester. Student applicants must have a minimum cumulative 2.5 GPA, enrolled in a current LiveText course, and not have an existing, active LiveText account. The entire cost of the account is waived and includes a Student Membership Account.

There are no monies distributed with this Assistance Program. Upon receiving application please allow 7-10 business days for review. Upon qualifying, you will be provided a keycode to register your LiveText Student Membership Account.

Note: The link below will take you to a Google Forms page and you may use your FAU email to sign in.

Click here to complete the LiveText Financial Assistance Application

Basic Application Fields



Needs Letter

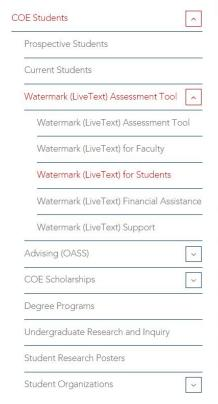


Current MyFAU Transcript

Completed Application and a Confirmation Email sent to the applicant

Questions FAU.LTsupport@fau.edu

COE LiveText Support Materials: Students



WATERMARK (LIVETEXT) FOR STUDENTS

- · How to Obtain Watermark (LiveText) Support
- Frequently Asked Questions
- Student User Guide: Navigation (2016)
- Student User Guide: Course Assignments (2016)
- · Student User Guide: Embedding a YouTube Video into a Watermark (LiveText) assignment
- · Student User Guide: e-Portfolio for Students Make It Your Own and Submission
- Student User Guide: e-Portfolio for Students Make It Your Own and Submission Video Demonstration
- Video Assessment (2017)
- Uploading Files From A Cloud Dropbox (2016)

Watermark (LiveText) FAQs responses

Why is this something I need to purchase now?

The Florida Department of Education adopted new program approval standards for initial certification programs late in 2006. The new standards called for the collection of assessment data which track competency mastery of CAs for all program participants. The College of Education had to submit a plan to address the new standards in August 2008. Implementation of the FDOE approved plan was targeted for the 2009-2010 academic year. To maintain degree programs and certification eligibility of those state approved degree programs, the college and department must provide programs that comply with these unfunded state mandates.

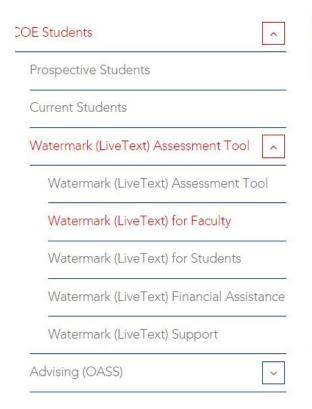
Watermark (LiveText) is the student assessment tool that will be used in initial certification programs to track individual student competency mastery (CAs) in initial certification programs.

Who is required to purchase Watermark (LiveText)?

ALL students, regardless of the reason for course enrollment, are required to purchase a Watermark (LiveText) account in any course with a competency assessed as a critical assignment.

Learning Objective #2: Student Support Materials: https://www.fau.edu/education/students/livetext/students/

COE LiveText Support Materials: Faculty



WATERMARK (LIVETEXT) FOR FACULTY

- · How to Obtain Watermark (LiveText) Support
- Faculty Assessment Quick Reference Sheet: Faculty Frequently Asked Questions (2018)
- Canvas-LiveText (Watermark) Sync 2019 (2019)
- Uploading Files From A Cloud Dropbox (2016)
- Faculty User Guide: Assessing Submissions (2016)
- · Create an Assessment Report (2018)
- Student User Guide: Navigation (2016)
- Student User Guide: Course Assignments (2016)
- Student User Guide: Embedding a YouTube Video into a Watermark (LiveText) assignment
- Student User Guide: e-Portfolio for Students Make It Your Own and Submission
- Video Assessment (2017)



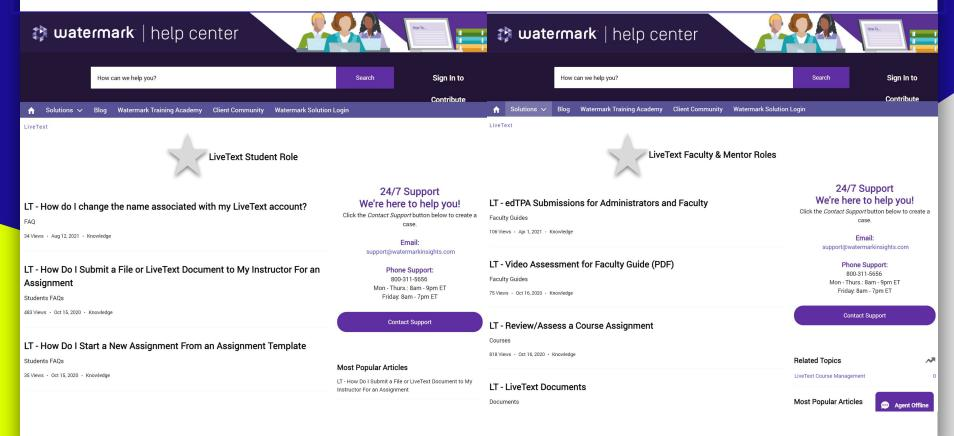








LiveText by Watermark Support Materials



Sharing Time

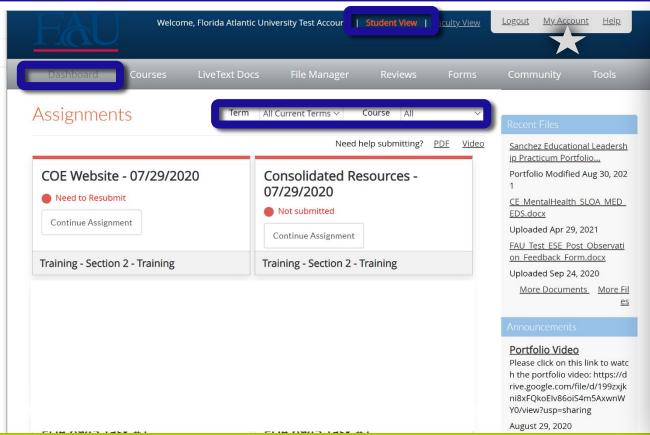


LIVETEXT. by Watermark **



Learning Objective #3: Describe the student view

LiveText Student Dashboard



Did You Know

Student - Dashboard: Quick View of Assignments due in the Term selected

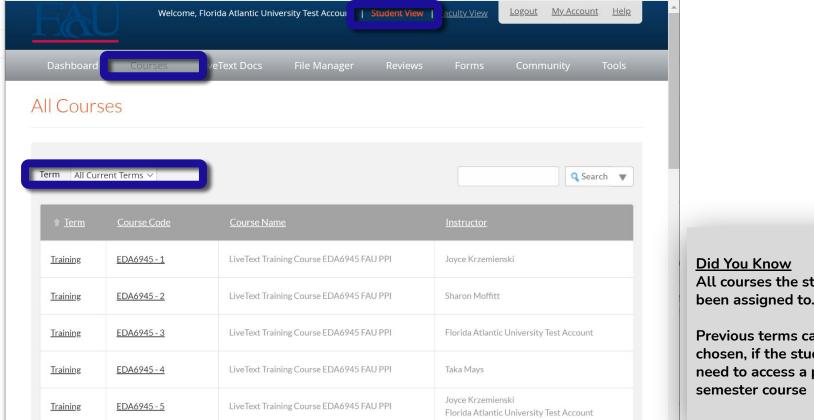
Previous terms and specific courses can be chosen to narrow your assignments in view

Also, if a student is unable to see their course after Drop/Add date, there are two issues that might prevent the student from accessing course(s).

- 1. The primary issue is your FAU email address is incorrectly spelled on your LiveText account
- 2. School ID = Z number. Field not required but we recommend.

To correct the issue(s), contact Watermark, (800) 311-5656, to update these fields, - or - Click on My Account on the top right corner.

LiveText Student Courses

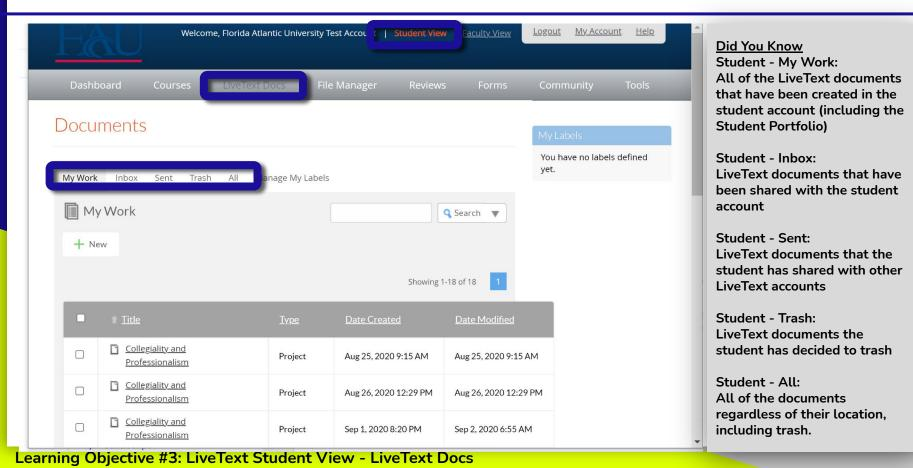


All courses the student has been assigned to.

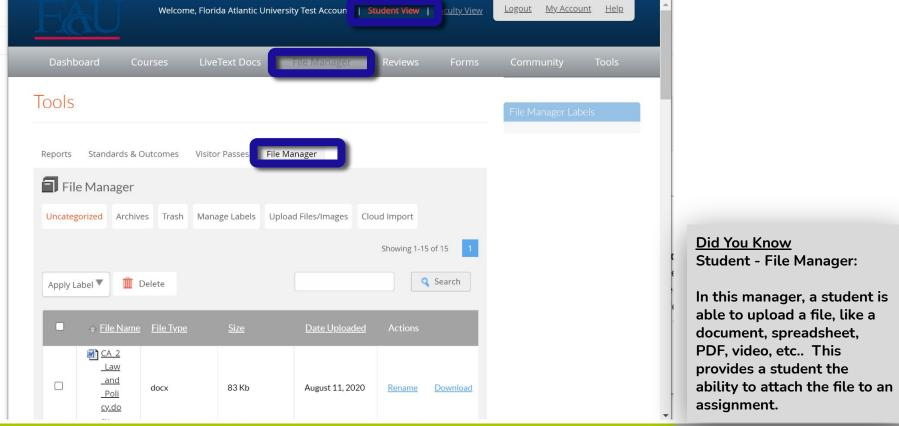
Previous terms can be chosen, if the student should need to access a previous

Learning Objective #3: LiveText Student View - Courses

LiveText Student LiveText Docs

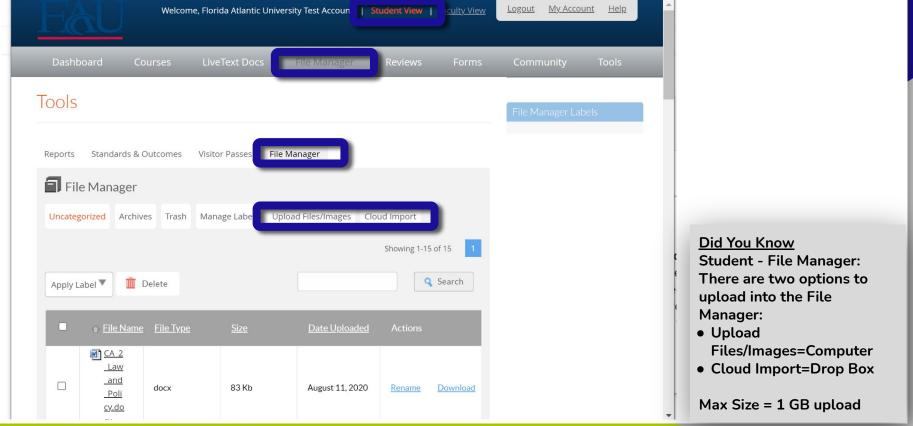


LiveText Student File Manager



Learning Objective #3: LiveText Student View - File Manager

LiveText Student File Manager (cont'd)




Learning Objective #3: LiveText Student View - File Manager

Sharing Time

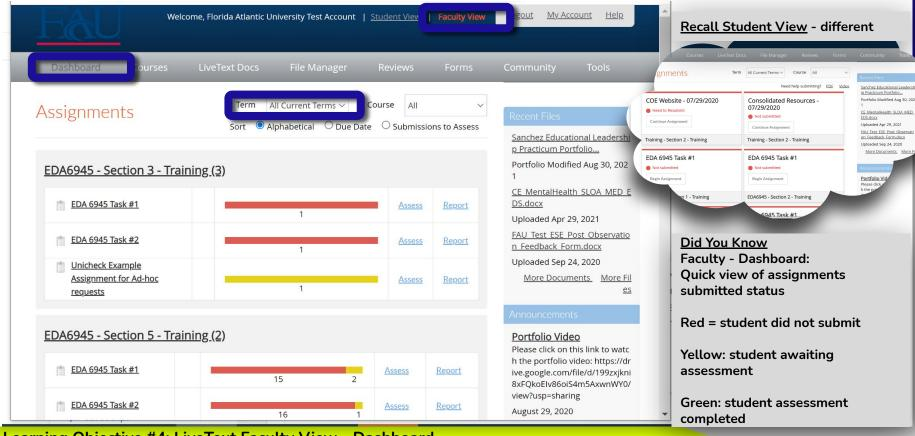


LIVETEX i. by Watermark™



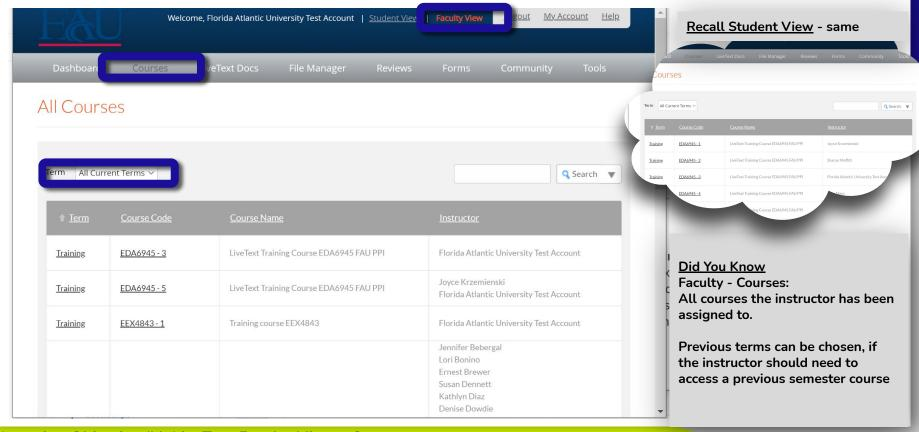
Learning Objective #4: Describe and demonstrate rubric assessment and feedback

LiveText: Faculty View - Dashboard

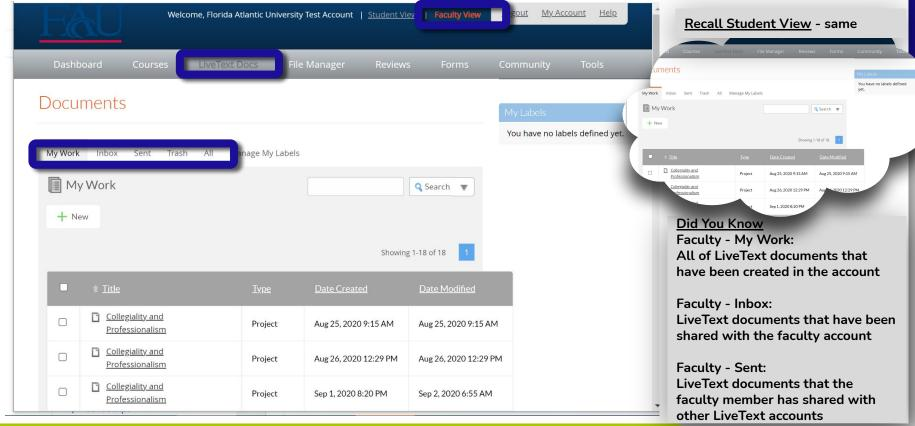


Learning Objective #4: LiveText Faculty View - Dashboard

LiveText: Faculty View - Courses

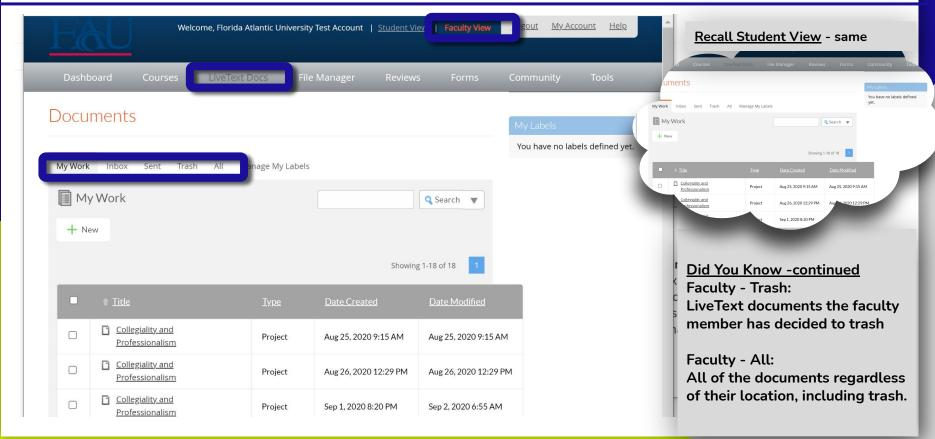


LiveText: Faculty View - LiveText Docs

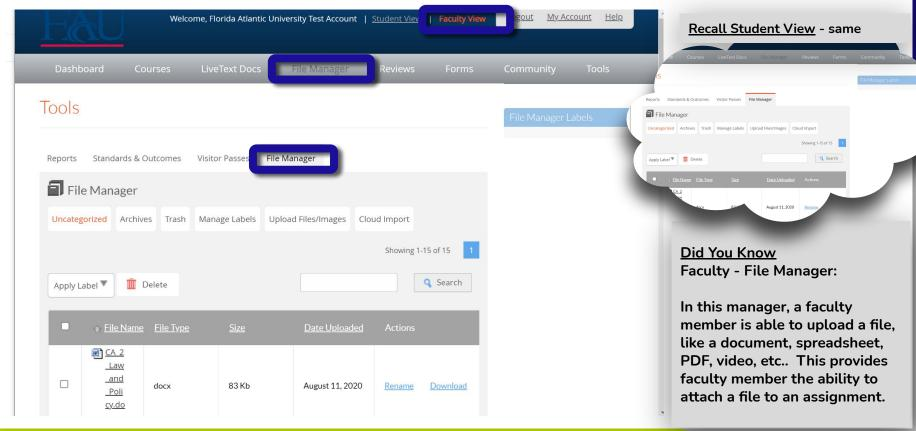


Learning Objective #4: LiveText Faculty View - LiveText Docs continued

LiveText: Faculty View - LiveText Docs (cont'd)

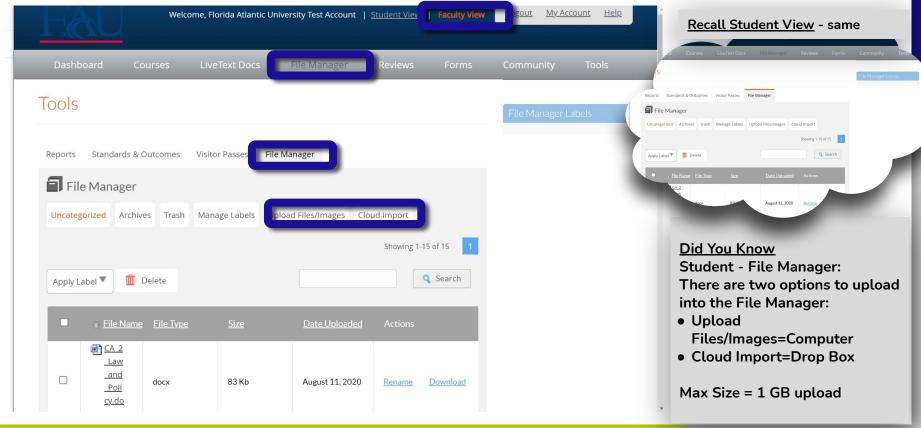


LiveText: Faculty View - File Manager

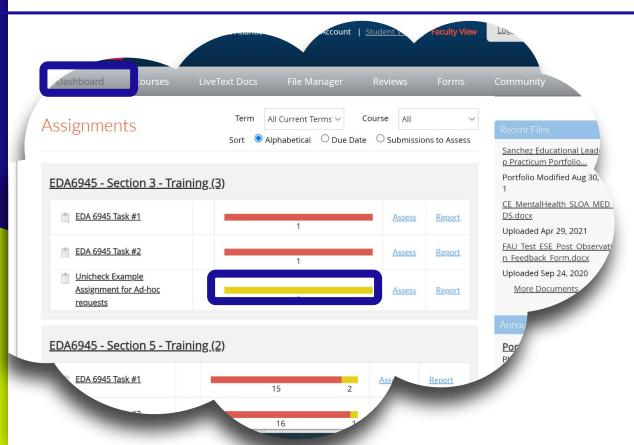


Learning Objective #4: LiveText Faculty View - File Manager

LiveText: Faculty View - File Manager (cont'd)



LiveText: Assess a Rubric - Step 1 - Option 1



<u>Did You Know</u>

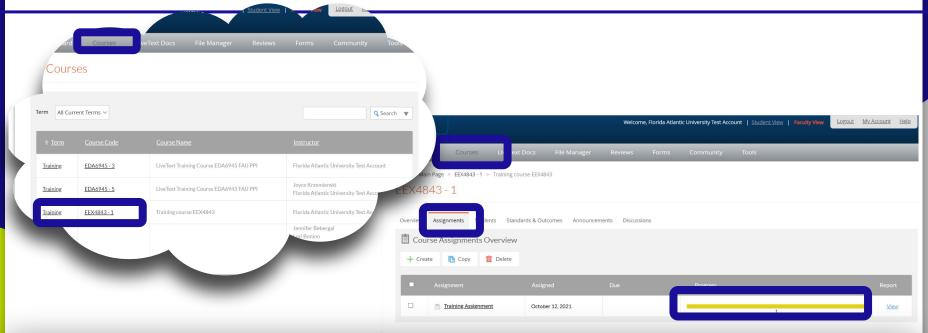
Faculty - Rubric Assessment

To assess rubrics, click on Dashboard > Assignment bar graph (Option 1)

- OR -

Learning Objective #4: LiveText Assess Rubric - Step 1 - Option 1 - Dashboard

LiveText: Assess a Rubric - Step 1 - Option 2



Did You Know

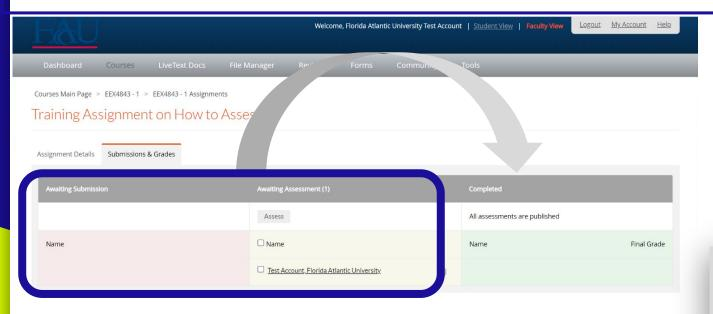
Faculty - Rubric Assessment

To assess rubrics,

Click on the Course > Assignment > Assignment bar graph (Option 3)

Learning Objective #4: LiveText Assess Rubric - Step 1 - Option 2 - Courses

LiveText: Assess a Rubric - Step 2



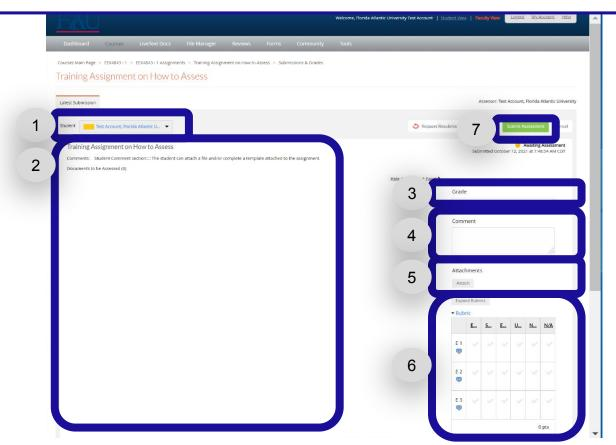
Did You Know

Faculty - Rubric Assessment:

All students by the end of the assignment / semester should have all student rubrics assessed and listed in the green column

Powered by LIVETEXT: by Watermark: © 2021 All rights reserved. support@watermarkinsights.com

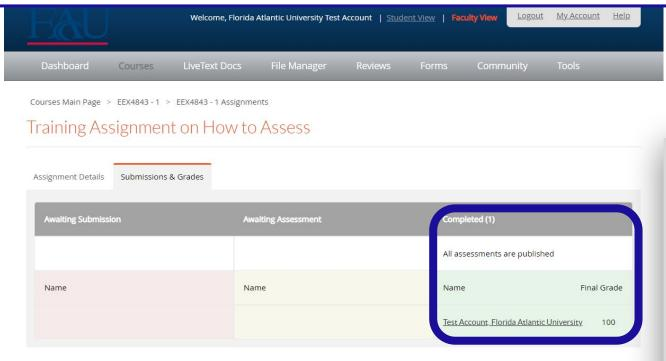
LiveText: Assess a Rubric - Step 3



<u>Did You Know</u> Faculty - Rubric Assessment

- 1. Easily change students you need to assess
- 2. Student comments and attachments
- 3. Grade optional value
- 4. Instructor comments
- 5. Instructor attachments option
- 6. Expand rubrics to assess students

LiveText: Assessment Complete

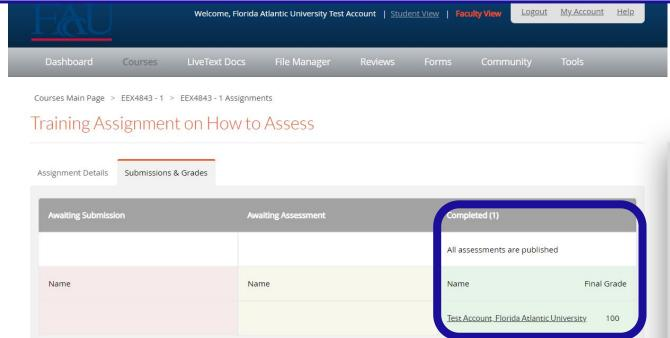


<u>Did You Know</u> Faculty - Rubric Assessment

- 1. Easily change students you need to assess
- 2. Student comments and attachments
- 3. Grade optional value
- 4. Instructor comments
- 5. Instructor attachments option
- 6. Expand rubrics to assess students

Powered by LIVETEXT by Watermark - © 2021 All rights reserved. <u>support@watermarkinsights.com</u>

LiveText: Undo Assessment



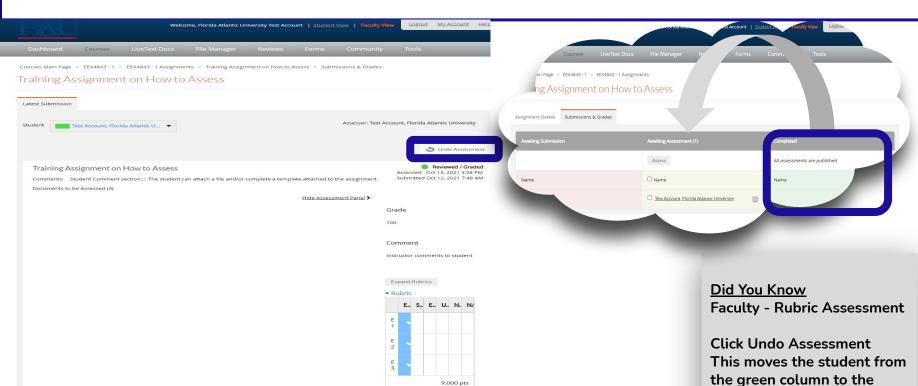
<u>Did You Know</u> Faculty - Rubric Assessment

If an entry was incorrect entered during the assessment, the instructor is able to undo and reassess the grade, comment(s), and rubric.

Click on the student that has an incorrectly entered assessment

Powered by LIVETEXT by Watermark - © 2021 All rights reserved. <u>support@watermarkinsights.com</u>

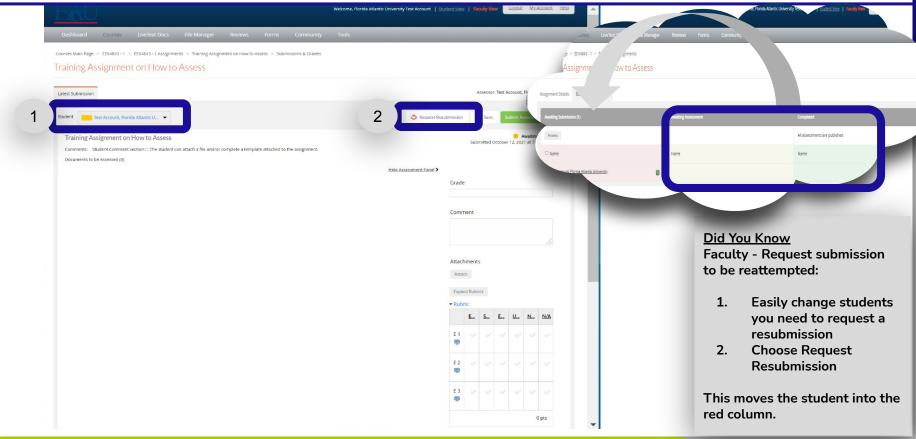
LiveText: Undo Assessment



yellow column and then the student can be reassessed.

Learning Objective #4: LiveText Assess Rubric - Undo Assessment

LiveText: Request Resubmission



Learning Objective #4: LiveText Assess Rubric - Request Student Assignment Resubmission

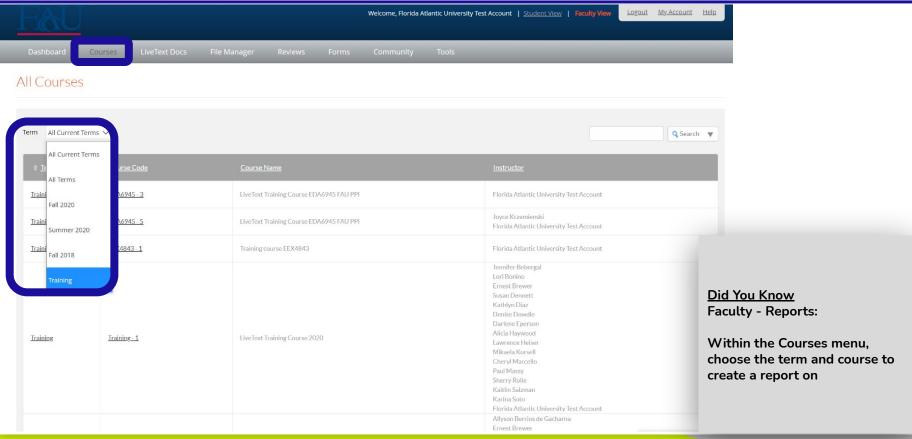
Sharing Time



LIVETEXI: by Watermark **

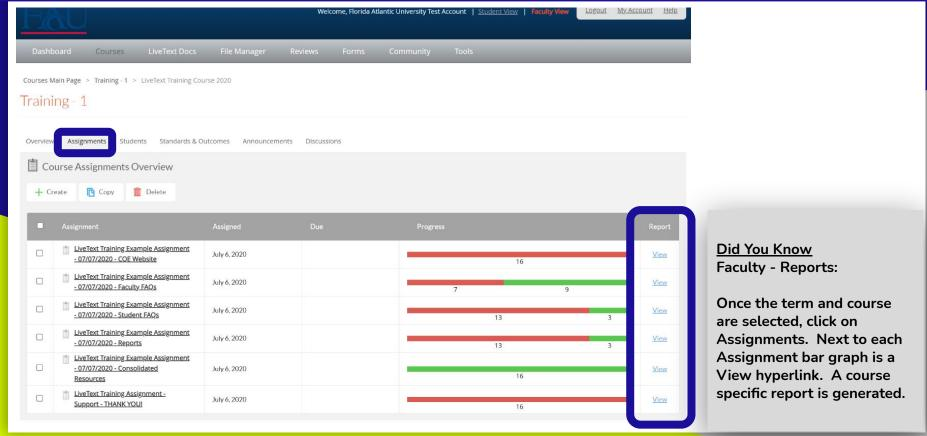


LiveText: Create a Course Specific Report



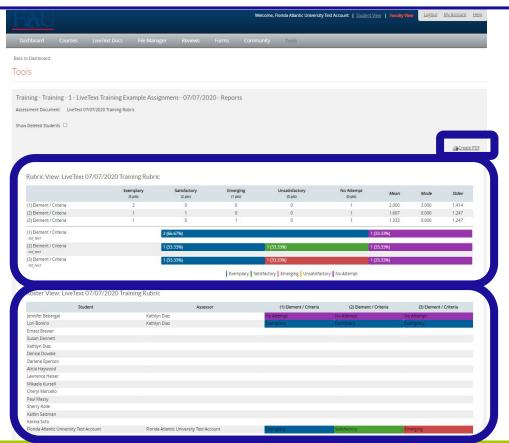
Learning Objective #5: Create Course Specific Report

LiveText: Create a Course Specific Report



Learning Objective #5: Create Course Specific Report

LiveText: Create a Course Specific Report



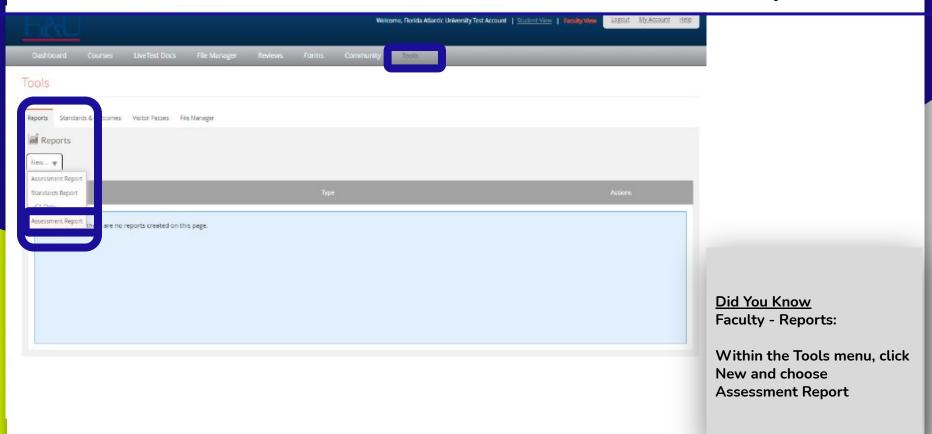
Did You Know

Faculty - Reports:

A course specific report is generated. The option to Create PDF is made available.

This report will show all student attempts; therefore, the statistics of this report may be skewed.

LiveText: Create a C1 Assessment Report



LiveText: Create an Assessment Report - part 1

Reports Tools My Reports - Assessment Report General Information Title Description Course Filters Institution Available Terms Fall 2018 Fall 2020 Summer 2020 Add >> Community Tools Community Tools		Welcome, Floi	rida Atlantic University Test Account	Student View Faculty View	Logout	My Account	<u>Help</u>
My Reports - Assessment Report General Information Title Test Report Description First Florida Atlantic University - Boca Raton Available Terms Fall 2018 Fall 2020 Summer 2020 Add >>	Dashboard Courses LiveText Docs	File Manager Reviews	Forms Community	Tools			
General Information Title Test Report Description Course Filters Institution FI : Florida Atlantic University - Bora Paton Available Terms Fall 2018 Fall 2020 Summer 2020 Add >>							
Course Filters Institution	My Reports - Assessment Report						
Course Filters Institution Full 2018 Fall 2018 Fall 2020 Summer 2020 Add >>	General Information						
Available Terms Fall 2018 Fall 2020 Summer 2020 Add >>		Test Report					
Available Terms Fall 2018 Fall 2020 Summer 2020 Add >>	Course Filters						
Fall 2020 Summer 2020	Institution	FL: Florida Atlantic University - Roc	a Raton				
	Available Terms	Fall 2020	Add>>	Training			


<u>Did You Know</u> Faculty - Reports:

Provide a title and description if saved to LiveText or Save As PDF

Add Terms by selecting a term, then click Add >>

Learning Objective #5: Create C1 Assessment Report - part 1

LiveText: Create an Assessment Report - part 2



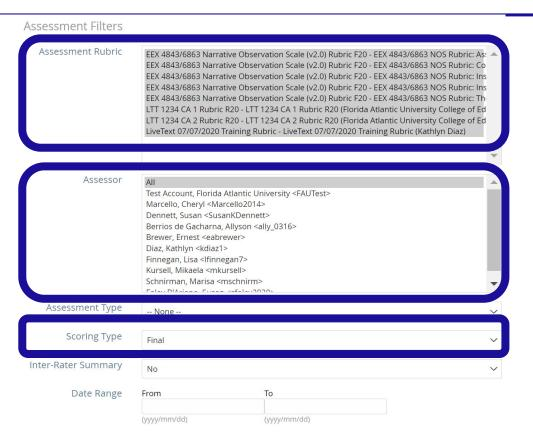
Did You Know

Faculty - Reports:

Choose a selection in each box

Learning Objective #5: Create C1 Assessment Report - part 2

LiveText: Create an Assessment Report - part 3



Did You Know

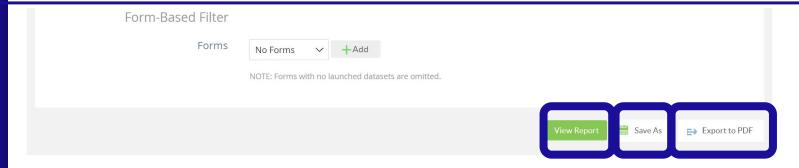
Faculty - Reports:

Choose a selection in Assessment Rubric and Assessor

Skip Assignment Type

Choose Scoring Type Final

LiveText: Create a C1 Assessment Report - part 4



<u>Did You Know</u> Faculty - Reports:

Click View Report

Choose one or both:: Save As (save to the Tools, Reports page)

Export to PDF

Sharing Time



LIVETEXT. by Watermark **





Learning Objective #7: Evaluate and explain future areas of interest and topics that need additional elaboration

LiveText: Survey & Future Interest and Topics

Please take a few moments to complete an anonymous Qualtrics Survey

https://fau.az1.gualtrics.com/jfe/form/SV_418Ub5a4kS62IIK

A link will be provided to you in the chat or scan the QR code with your smartphone camera



Thank you

Office of Accreditation, Assessment, and Analytics

Kathy Diaz - <u>kdiaz@fau.edu</u>
Andy Brewer - <u>ebrewer2@fau.edu</u>
Team Email - <u>FAU.LTsupport@fau.edu</u>